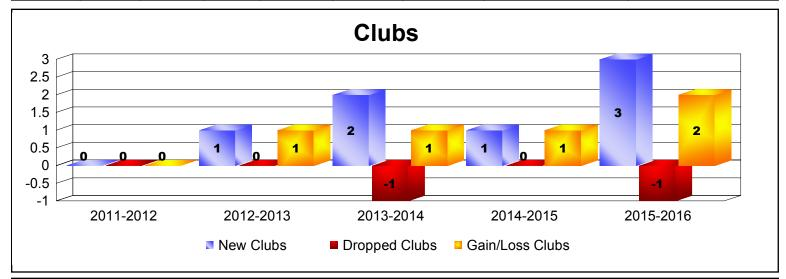
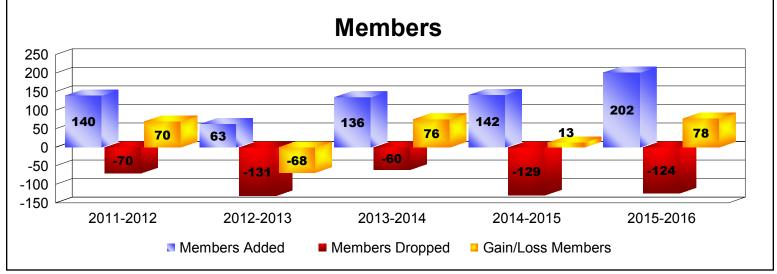
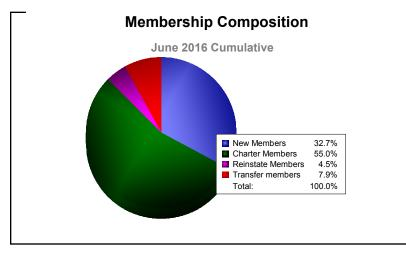
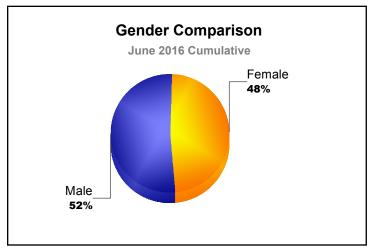
District 351 JORDAN As of June 2016 Cumulative

| Year | New Clubs | Dropped Clubs | Gain/ Loss Clubs | New Members | Charter Members | Reinstate Members | Transfer Members | Total Member Added | Total Members Dropped | Gain/ Loss Members |
|-----------|--------------|------------------|------------------------|----------------|--------------------|----------------------|---------------------|--------------------------|-----------------------------|--------------------------|
| 2011-2012 | 0 | 0 | 0 | 86 | 27 | 15 | 12 | 140 | -70 | 70 |
| 2012-2013 | 1 | 0 | 1 | 24 | 27 | 7 | 5 | 63 | -131 | -68 |
| 2013-2014 | 2 | -1 | 1 | 48 | 66 | 16 | 6 | 136 | -60 | 76 |
| 2014-2015 | 1 | 0 | 1 | 58 | 54 | 9 | 21 | 142 | -129 | 13 |
| 2015-2016 | 3 | -1 | 2 | 66 | 111 | 9 | 16 | 202 | -124 | 78 |
| Average | 1 | 0 | 1 | 56 | 57 | 11 | 12 | 137 | -103 | 34 |



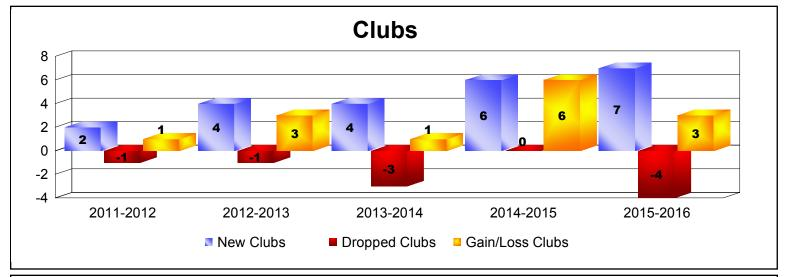


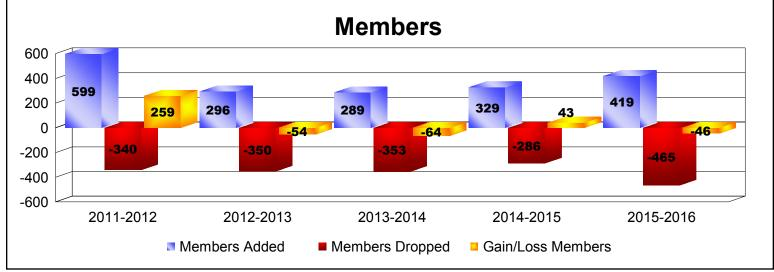


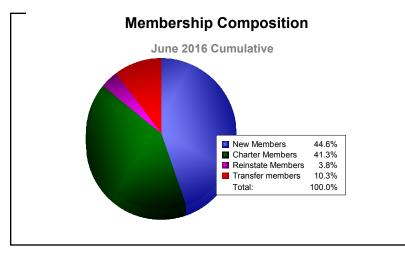


MBR0065 Page 1 of 4 9/15/2016 10:43:55AM

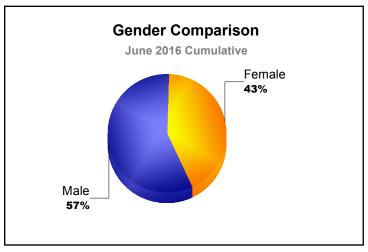
| Year | New Clubs | Dropped Clubs | Gain/ Loss Clubs | New Members | Charter Members | Reinstate Members | Transfer Members | Total Member Added | Total Members Dropped | Gain/ Loss Members |
|-----------|--------------|------------------|------------------------|----------------|--------------------|----------------------|---------------------|--------------------------|-----------------------------|--------------------------|
| 2011-2012 | 2 | -1 | 1 | 451 | 72 | 57 | 19 | 599 | -340 | 259 |
| 2012-2013 | 4 | -1 | 3 | 140 | 94 | 47 | 15 | 296 | -350 | -54 |
| 2013-2014 | 4 | -3 | 1 | 139 | 115 | 21 | 14 | 289 | -353 | -64 |
| 2014-2015 | 6 | 0 | 6 | 113 | 159 | 47 | 10 | 329 | -286 | 43 |
| 2015-2016 | 7 | -4 | 3 | 187 | 173 | 16 | 43 | 419 | -465 | -46 |
| Average | 5 | -2 | 3 | 206 | 123 | 38 | 20 | 386 | -359 | 28 |





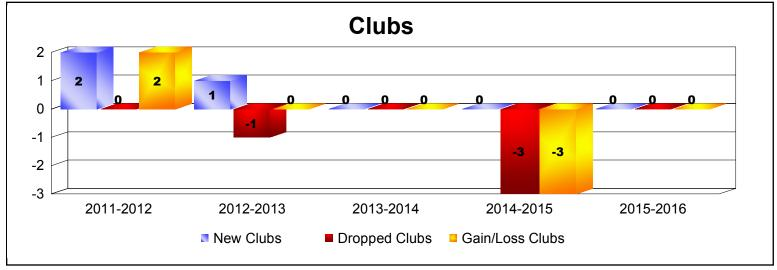


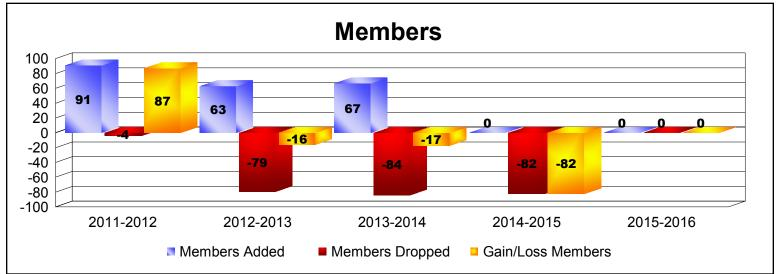
District 351 LEBANON

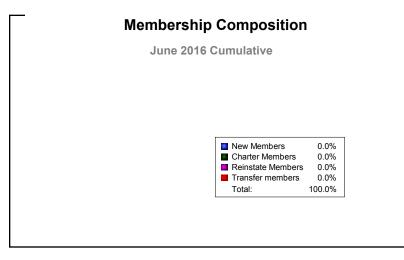


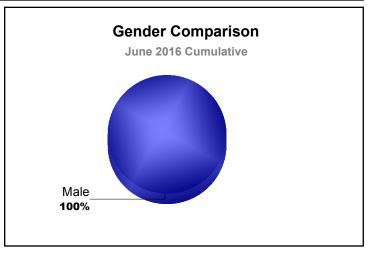
MBR0065 Page 2 of 4 9/15/2016 10:43:55AM

| Year | New Clubs | Dropped Clubs | Gain/ Loss Clubs | New Members | Charter Members | Reinstate Members | Transfer Members | Total Member Added | Total Members Dropped | Gain/ Loss Members |
|-----------|--------------|------------------|------------------------|----------------|--------------------|----------------------|---------------------|--------------------------|-----------------------------|--------------------------|
| 2011-2012 | 2 | 0 | 2 | 39 | 52 | 0 | 0 | 91 | -4 | 87 |
| 2012-2013 | 1 | -1 | 0 | 6 | 22 | 35 | 0 | 63 | -79 | -16 |
| 2013-2014 | 0 | 0 | 0 | 1 | 38 | 28 | 0 | 67 | -84 | -17 |
| 2014-2015 | 0 | -3 | -3 | 0 | 0 | 0 | 0 | 0 | -82 | -82 |
| 2015-2016 | 0 | 0 | 0 | 0 | 0 | 0 | 0 | 0 | 0 | 0 |
| Average | 1 | -1 | 0 | 9 | 22 | 13 | 0 | 44 | -50 | -6 |



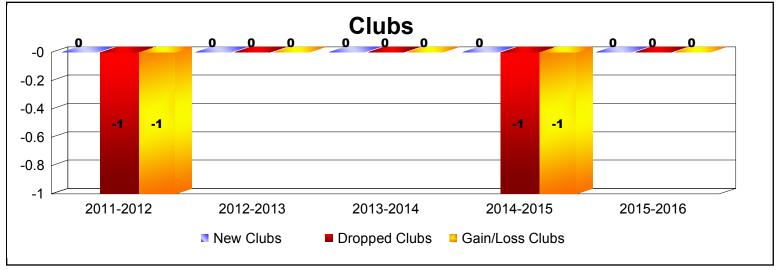


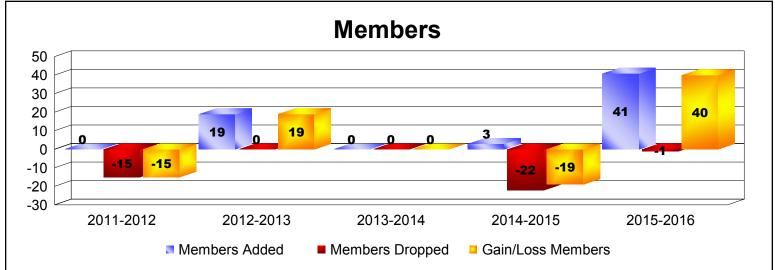


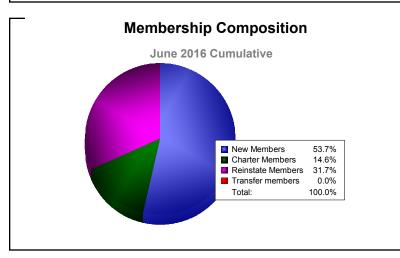


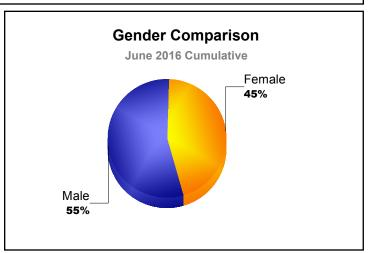
MBR0065 Page 3 of 4 9/15/2016 10:43:55AM

| Year | New Clubs | Dropped Clubs | Gain/ Loss Clubs | New Members | Charter Members | Reinstate Members | Transfer Members | Total Member Added | Total Members Dropped | Gain/ Loss Members |
|-----------|--------------|------------------|------------------------|----------------|--------------------|----------------------|---------------------|--------------------------|-----------------------------|--------------------------|
| 2011-2012 | 0 | -1 | -1 | 0 | 0 | 0 | 0 | 0 | -15 | -15 |
| 2012-2013 | 0 | 0 | 0 | 18 | 1 | 0 | 0 | 19 | 0 | 19 |
| 2013-2014 | 0 | 0 | 0 | 0 | 0 | 0 | 0 | 0 | 0 | 0 |
| 2014-2015 | 0 | -1 | -1 | 3 | 0 | 0 | 0 | 3 | -22 | -19 |
| 2015-2016 | 0 | 0 | 0 | 22 | 6 | 13 | 0 | 41 | -1 | 40 |
| Average | 0 | 0 | 0 | 9 | 1 | 3 | 0 | 13 | -8 | 5 |









MBR0065 Page 4 of 4 9/15/2016 10:43:55AM